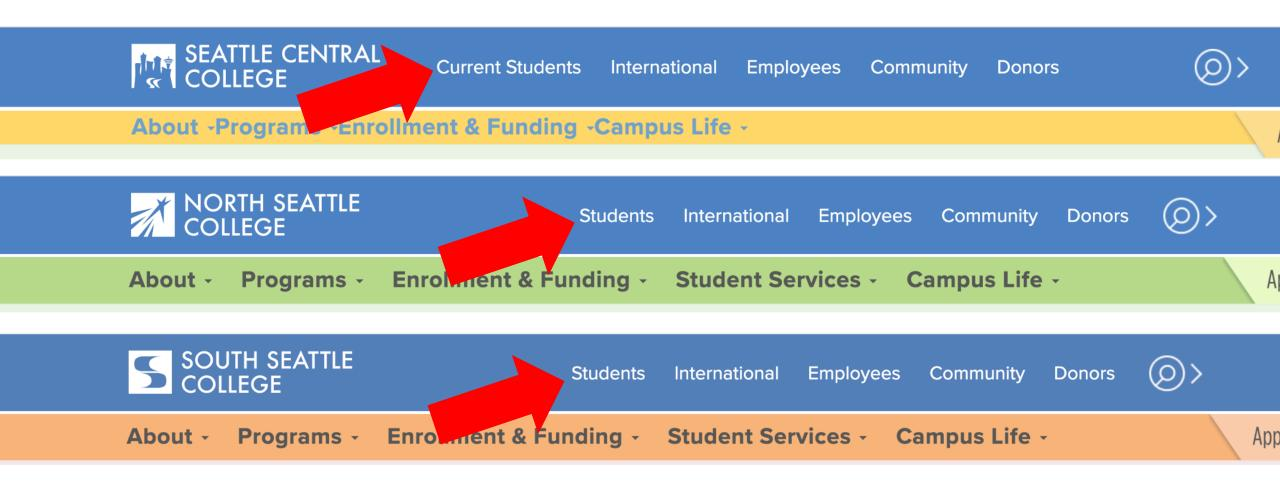


Activate your ctcLink Account





Open a browser and go to your campus website. **Step 1:** Click on **Students** or **Current Students**.

www.seattlecentral.edu www.southseattle.edu www.northseattle.edu

Students



Latest from North Seattle



Sound Transit hits 'exciting' milestone

NSC will host Nikkita 4

Step 2: Click on the ctcLink icon.

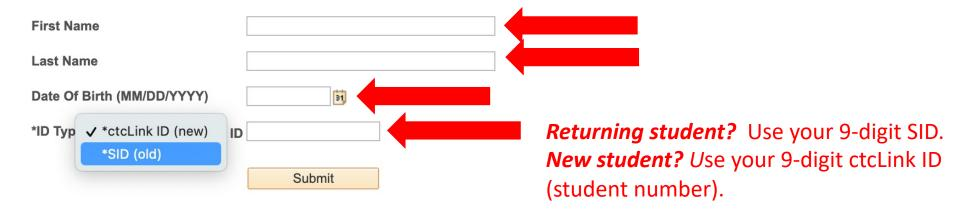
OctcLink	
Washington State Community and Technical Colleges	
ctcLink ID	
Remember me	
Next	
Password Help	
How to Enable Screen Reader Mode	
Activate Your Account	

Step 3: Click "Activate Your Account" at the bottom of the page. Then click OK when the redirection pop up message displays.

GctcLink

WASHINGTON COMMUNITY AND TECHNICAL COLLEGES

First Time Account Activation



Step 4: Enter the same First Name, Last Name, and Date of Birth used on your application. Then enter your student ID # and click **Submit**.

← → C D A == https://ptpqaguest.peoplesoft-nonprod-aws.ctclink.sbctc.edu/psc/ptpqague	
. 🕣 Import bookmarks 😜 Getting Started 🞽 Personal Banking, Cre 🕀 ctcLink Sign In 🥨 SBCTC - Meeting Detail 🔤 Setup your Box acco	
Set Your Password	Make sure you
or personal)	remember the
Account Recovery	
Okta can send you a text message or call you to provide a recovery code. This feature is useful when you don't have access to your email.	
Format [phone number plus area code] e.g.: 5554567890	
Phone Number (Text Phone Number (Voice) Message)	
Password Instructions:	
Password must be at least 8 characters and include at least one uppercase letter, one lowercase letter, and one number. Special characters may be used, but are not required (such as #, !, %, *). Do NOT use all or part of your first or last name as part of your password. (Example: Sunshine2)	
Password	
Confirm Password	
Submit Cancel	

Step 5: Enter your preferred **Email**.

Olds ass and usual bod many		
when you don't have access to	ge or call you to provide a recovery code. This feature is useful our email.	
Format (phone number plus a e.g.: 5554567890	ea code]	
Phone Number (Text Message)	Phone Number (Voice)	

Add additional Account Recovery options located in the Account Recovery box. Enter a Phone Number for text (SMS) and/or enter a Phone Number for a voice option.

Account Recovery	
Okta can send you a text message when you don't have access to your	or call you to provide a recovery code. This feature is useful remail.
Format: [phone number plus area co e.g.: 5554567890	ode]
Phone Number (SMS)	Phone Number (Voice)

Password Instructions:

Password must be at least 8 characters and include at least one uppercase letter, one lowercase letter, and one number. Special characters may be used, but are not required (such as #, !, %,*). Do NOT use all or part of your first or last name as part of your password. (Example: Sunshine2)

Password:	*****	
Confirm Password:	*****	
	Submit	

Password must have:

- At least 8 characters
- 1 UPPERCASE letter
- 1 lowercase letter
- 1 number (0, 1, 2, 3, ...)

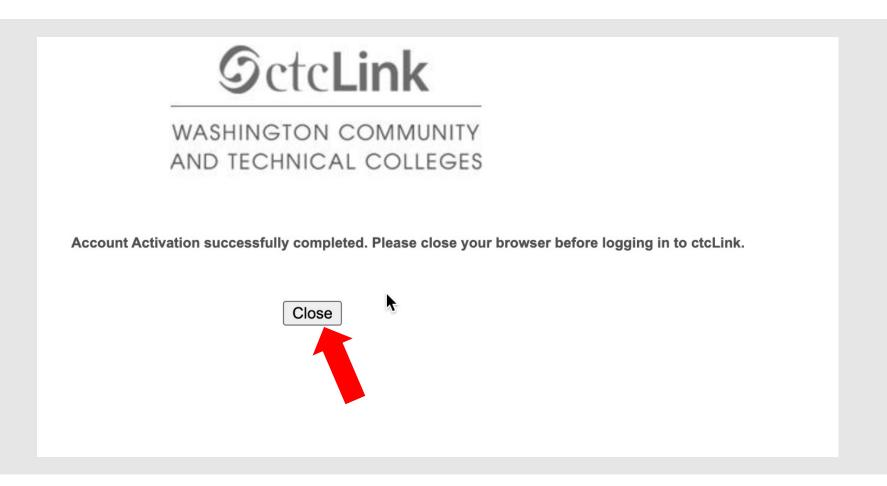
Step 7: Create your password and confirm it. Then, click Submit.

AL COLLEGES

eted. Please close your browser before logging in to ctcLink.

ATTENTION: Or		w before you click "OK" and remembe
ОК		

Step 8: Your account is now activated! Make sure to record your ctcLink ID (it's your new student #). Then, click **OK**.



Step 9: Click **Close**. For security purposes, make sure to close your browser before logging in to ctcLink.